

Second Quarter 2012 Highlights


- Core net operating earnings of \$0.91 per share
- Adjusted book value of \$40.74 per share;
 5% growth over year-end 2011
- Repurchased 2.5 million shares during the quarter
- Full year 2012 core net operating earnings guidance lowered to \$3.00 \$3.40 per share



The Strength of Specialization



American Financial Group is committed to providing insurance products that meet the unique risk management needs of businesses and the financial planning needs of individuals. Its insurance operations, doing business as Great American Insurance Group, are comprised of over 25 niche operations with specialized expertise in the markets they serve.



Second Quarter and Six Months Highlights

In millions, except per share data

Earnings (adjusted)	Three months ended June 30,			Six months ended June 30,				
		2012		2011		2012		2011
Core Net Operating Earnings	\$	90	\$	74	\$	175	\$	165
Core Net Operating Earnings Per Share	\$.91	\$.72	\$	1.77	\$	1.57
Net Earnings Attributable to Shareholders	\$	99	\$	48	\$	212	\$	136
Net Earnings Per Share (Diluted)	\$	1.01	\$.46	\$	2.15	\$	1.29

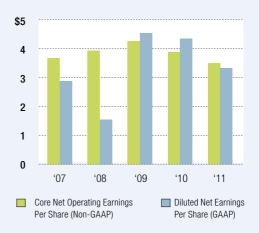
Insurance Premiums		e months I June 30,	Six months ended June 30,		
	2012	2011	2012	2011	
Gross Written Premiums: Specialty P&C	\$ 1,024	\$ 949	\$ 1,847	\$ 1,702	
Net Written Premiums: Specialty P&C	\$ 732	\$ 669	\$ 1,339	\$ 1,253	
Statutory Premiums: Annuity and Supplemental	\$ 1,010	\$ 1,011	\$ 1,916	\$ 1,790	

Book Value Per Share (adjusted)

	June 30, 2012	Dec. 31, 2011
Excluding Appropriated Retained Earnings	\$ 47.34	\$ 43.32
Excluding Appropriated Retained Earnings and Unrealized Gains/Losses on Fixed Maturities	\$ 40.74	\$ 38.63

Earnings Per Share I For the year ended December 31 adjusted for ASU 2010-26

AFG's Earnings per Share data for the years ended 2007-2011 is shown here. AFG believes that core net operating earnings is a useful measure for analysts and investors in considering ongoing operating trends for AFG.

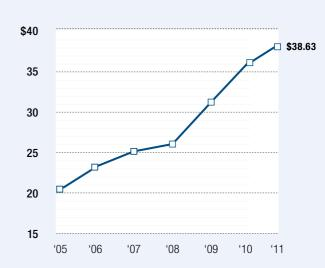


Book Value Per Share I Year End (as adjusted)

As of December 31 (excluding appropriated retained earnings and unrealized gains and losses on fixed maturities)

AFG's overriding goal is to increase long-term shareholder value.

- Book value per share increased 7% during 2011
- Tangible book value was \$36.24 per share at the end of 2011, up 7% from the prior year



Our Business Model

AFG's business model is founded on an entrepreneurial approach that allows "local" decision-making for underwriting, claims and policy servicing in each of its niche operations.

Capital and Liquidity

In Millions	June 30, 2012	December 31, 2011
Total Assets ^A	\$37,052	\$35,838
Statutory surplus: P&C Group		
Cash & Cash Equivalents	1,523	1,324
Ratio of debt to total capital ^B ·····	22% ^c	19%

A 2011 figure adjusted for ASU 2010-26

Statutory Combined Ratio (COR)



Each business unit designs its own products, builds its own relationships and creates its own unique distribution channels.

B For this calculation, capital includes long term debt, noncontrolling interests and shareholders' equity (excluding appropriated retained earnings and unrealized gains and losses on fixed maturity investments), and is consistent with the level committed to rating agencies and the capital markets.

C Includes \$199 million of subsidiary debt redeemed at par in July 2012.



Great American Insurance Company has maintained a financial strength rating of A (Excellent) or higher from A.M. Best Company since 1908.



Ratings | Property & Casualty Insurance Companies

	A.M. Best	Standard & Poor's	Moody's
Great American Insurance Company	A (Excellent)	A+ (Strong)	A2 (Good)
American Empire Surplus Lines Insurance Company	A+ (Superior)	A+ (Strong)	Not Rated
Mid-Continent Casualty Company	A (Excellent)	A+ (Strong)	Not Rated
National Interstate Insurance Company	A (Excellent)	Not Rated	Not Rated
Vanliner Insurance Company	A (Excellent)	Not Rated	Not Rated
Republic Indemnity Company of America	A (Excellent)	A+ (Strong)	A3 (Good)
Marketform / Lloyd's Syndicate	A (Excellent)	A+ (Strong)	Not Rated



Great American's P&C Group was selected as one of the Ward's 50® Top Performing Insurance Companies for 2012.

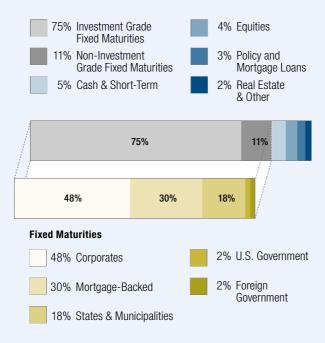
Ratings | Annuity and Supplemental Insurance Companies

	A.M. Best	Standard & Poor's	Moody's
Great American Life Insurance Company	A (Excellent)	A+ (Strong)	A3 (Good)
Annuity Investors Life Insurance Company	A (Excellent)	A+ (Strong)	Not Rated
United Teacher Associates Insurance Company	B++ (Good)	Not Rated	Not Rated
Loyal American Life Insurance Company	A- (Excellent)	Not Rated	Not Rated

This document contains certain statements that may be considered "forward-looking statements" and are based on estimates, assumptions and projections which management believes are reasonable but by their nature subject to risks and uncertainties. The Private Securities Litigation Reform Act of 1995 provides a safe harbor for forward-looking statements. Refer to AFG's filing on Form 10-Q as of June 30, 2012 for more information.

Our investment philosophy is to focus on high-quality, liquid, diversified investments and to maximize return on a long-term basis, rather than focusing on short-term performance.

Investment Portfolio | As of June 30, 2012



- Fixed income investments comprise 94% of the portfolio
- Fixed maturity portfolio is 87% investment grade (96% NAIC 1-2)
- Mortgage-backed securities portfolio is 70% investment grade (97% NAIC 1-2)

More information about our investment portfolio may be found in an Investment Supplement posted on www.AFGinc.com in the Investor Relations section under Quarterly Investor Information.

American Financial Group, Inc. 301 E. Fourth Street, Cincinnati, OH 45202 513 579 2121 / www.AFGinc.com